Business Intelligence Analytics Program

Syllabus

4 months

No tech background needed

Solution Visit our website

Contents

What is a BI Analyst

Course Structure

Module 1. Spreadsheets

Module 2. Business Analytics

Module 3. Data Visualization and

Module 4. Applying Analytics for

Additional free materials

Employment Preparation

	02
	03
	05
	07
d Storytelling	09
r the Final Project	11
	12
	13

What is a Business Intelligence Analyst?



The modern world is all about business and data—they're nearly impossible to escape! Now, more than ever, it's vital for companies to make sense of the data they collect.

Business intelligence analysts turn raw data into valuable information, support decision-making processes in businesses, identify and visualize trends and researches, and gather insights across industries. They mostly extract data using SQL, perform and supply data in spreadsheet software like Excel and Google Sheets, and create dashboards with tools like Tableau. BI analysts communicate daily with clients and stakeholders to understand their issues and provide optimal solutions.

There are over 18k business intelligence analyst jobs on Glassdoor as of November 2022.

According to the U.S. Bureau of Labor Statistics, the number of job openings for analysts is expected to grow by 23 percent between 2021 and 2031, significantly higher than the five percent average job growth projected for all jobs in the country.

Course Structure

Your journey will be divided into sprints, two-week-long work intensive periods grouped into thematic modules. Each sprint will have a particular learning objective, reinforced through quizzes and tasks. Most tech companies work in this format, so you will come prepared. At the end of the sprint, you will take the skills you've learned and combine them with your existing skills to work on a project that will be assessed by industry experts.

We provide some rough time estimates to help you plan and manage your schedule, and we recommend spending around 20 hours per week studying. However, we understand that everyone has different commitments and people learn at different speeds. We also understand you may need a break at times, so we have some suggested breaks scheduled in too.

Throughout the program, you will encounter career lessons designed to guide you, step by step, as you prepare for a successful career change. In addition to career lessons you will develop all essential aspects of teamwork, time-management, business thinking and much more in soft skills lessons.

Career Lessons

In these lessons, you will learn:

- How to craft a strategic job search plan
- How to tailor your resume and cover letter specifically for tech positions
- How to optimize your LinkedIn profile to attract recruiters
- How to master the art of networking and expand your professional connections
- How to build an impressive project portfolio and GitHub profile
- And much more!

By completing these chapters, you'll gain the fundamental knowledge necessary to initiate your job search. You'll also be eligible for our Career Acceleration program!

Soft Skills Lessons

At TripleTen, we're committed to ensuring your career readiness by seamlessly integrating essential soft skills lessons into our main curriculum. Our program focuses on four crucial themes:

- Communication and teamwork
- Business thinking and problem-solving
- Self-management and task management
- Analytical and critical thinking.

These lessons are carefully designed to elevate your professional skill set and propel your career to new heights. With our comprehensive approach, you'll be fully equipped for a successful career journey!




Course Structure

Module 1: **Spreadsheets**

4 weeks

Getting into the basics of analytics together with spreadsheets. This module will explore industry best practices for choosing and calculating the right metrics and how to efficiently execute an analysis using spreadsheets.



Welcome Sprint: A First Look at Business Analytics

- Onboarding
- Understanding the Brief
- Working Through the Task
- Delivering the Task
- Project
- Conclusion

Sprint 1: AdvancedSpreadsheets

- Introduction
- Spreadsheet Fundamentals
- Data Cleaning and Pre-processing
- Pivot Tables
- Graphs and Charts
- Spreadsheet Best Practices
- Soft Skills Lessons: Analytical & Critical Thinking
- Project
- Conclusion

2 weeks


40 hours


Solution Visit our website 6

Module 2: **Business Analytics**

4 weeks

Building an impactful analysis starts with understanding how to use SQL databases to access and filter data.





□ Sprint 2: SQL Databases

- Introduction to Data Collection and Storage (SQL)
- SQL as a Tool for Working with Data
- Advanced SQL Features for Analysts
- Relationships Between Tables
- Project
- Career Lessons: Resume & Cover Letter
- Soft Skills Lessons: Self-management
- Conclusion

Sprint 3: Business Analytics

- Introduction
- Business Metrics
- Funnel Metrics
- Cohort Analysis
- User Metrics
- Assessment and Sprint Project
- Soft Skills Lessons: Teamwork & Problem-solving
- Conclusion

2 weeks

40 hours

Module 3: Data Visualization and Storytelling

6 weeks

An analysis is only effective when you can clearly communicate it to your stakeholders. This module will focus both on how to build interactive data visualizations in Tableau and Power BI and the best practices in developing persuasive stories for your presentations.



Sprint 4: Data Visualization with Tableau

- Introduction
- Fundamentals of Tableau
- Building Charts
- Making Interactive Charts
- Project
- Soft Skills Lessons: Business Thinking
- Career Lessons: Creating an Online Presence
- Conclusion

□ Sprint 5: Storytelling with Data

- Introduction
- Building Your Story
- Tableau Dashboards
- Tableau Stories
- Presentation Best Practices
- Project
- Soft Skills Lessons: Communication Skills
- Career Lessons: Creating a Strong Portfolio
- Conclusion

2 weeks

40 hours

□ Sprint 6: Power BI

- Introduction
- What is Power BI?
- Building Your First Report
- Using DAX Formulas & Dashboards
- Project
- Soft Skills Lessons: Communication skills
- Conclusion

2 weeks

40 hours

Module 4: Applying Analytics for the Final Project

2 weeks

After building a comprehensive set of skills for your data analytics toolkit, it's time to combine different techniques together to tackle larger projects. This module will focus on choosing the right combination of tools to accomplish a job. The final step in this program is a project where students can demonstrate mastery of data analytics.

Sprint 7: Final Project

- Applying All of Your Analytics Tools
- Final Project
- Conclusion
- Next Career Steps
- Call To Career Acceleration

2 weeks

40 hours

Additional free materials

2 weeks

This sprint offers free additional material for those interested in exploring fundamental Python concepts. It's designed to provide you with essential programming skills, but remember, it's entirely optional.

This module serves as an opportunity to expand your knowledge and skills in Python programming, but it's not necessary for completing the main program. So, if you're curious to learn more or want to strengthen your Python proficiency, join us on this exploration of Basic Python concepts!

Here are some of the key Python and programming concepts that you'll learn about in this sprint:

- How to store data in a variable for later use
- How to perform numeric calculations
- How to work with text data
- How to create data structures: lists and tuples
- How to write code that makes decisions

(12)

Basic Python

- Onboarding
- Python Fundamentals
- Strings
- Lists and Tuples
- Algorithms
- Guided Case Study: Basic Python

2 weeks

40 hours

Employment Preparation

In addition to the main educational course, our career help is divided into four parts: Career Lessons, Career Acceleration, Externships and Post-Offer Career Support

O 10−20 hours in total

Career Lessons

Prepare to take your job search to the next level with our integrated career lessons. You'll learn how to craft a strategic job search plan, tailor your resume and cover letter specifically for tech positions, optimize your LinkedIn profile to attract recruiters, master the art of networking to expand your professional connections, build an impressive project portfolio and GitHub profile, excel in interviews with confidence, and much more. Additionally, our team will conduct a thorough review of your resume, cover letter, LinkedIn, and GitHub profiles to ensure you're fully prepared for a successful job search.

• Up to 6 months after graduation

Career Acceleration Program

In this program, you'll collaborate with our career coach and professionals from the HR and tech world to to effortlessly meet market demands and secure your dream job. The Career Acceleration program lasts up to six months, during which you'll benefit from one-on-one biweekly coaching to:

- Develop an effective job search strategy
- Build a streamlined application funnel
- Acquire valuable networking tips and job search hacks
- assessments, and cultural fit interviews
- Create impressive project demo videos
- Craft outstanding project articles to effectively showcase your work.



Hone your interview skills through phone screenings, technical

 \odot 4 to 5 weeks, 30+ hours

Externships

Boost your portfolio and gain confidence in solving work tasks by completing a project for a real company. Learn to communicate with clients, meet their expectations, exchange peer reviews with colleagues, and present results to a company. Externships become available for participants towards the end of the bootcamp. They are also available after graduation.


O 10−15 hours in total

Post-Offer Career Support

We don't stop when the search is over-we'll continue to support you even after you receive a job offer. Seamlessly transition to your new position with our expert career tips and personalized assistance. Whether it's advice on making a strong impression in your new role or navigating the first few months, we've got your back.







Learn I the job. * Get the job. *

Solution Visit our website